GENERAL EXAMINATION

Dr. Dhikra Nabil



Examination starts once you see the patient





The gait

The activity

The posture

The color


Abnormal sounds

Abnormal smell


Abnormal movement

Apparent dysmorphic features

Conscious, alert, reactive,...















www.shutterstock.com - 1294511011























The environment around the patient:
Any connected medication/tool/device
Food













Introduce yourself
Ask for permission
Chaperon

Recognize who you are talking to

Secure privacy
Good light
Temperature
Hygiene



Vital signs:

HR

RR

1

age dependant

BP



age gender and height dependant

Temp

Plus:


O2 sat ???

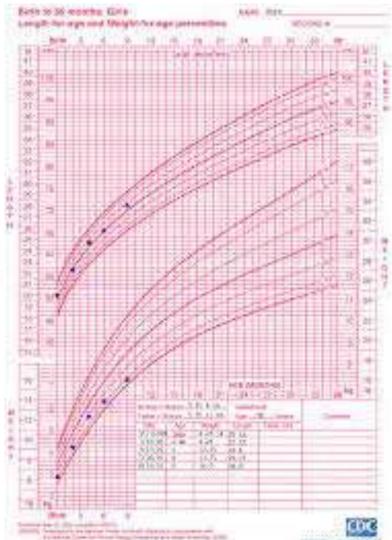
Growth parameters:

Boys VS. girls Age Ethnicity

Charts:

Wt/age
Ht/age or Lt/age
Wt/Ht or Wt/Lt or BMI
Hc/age





Signs of respiratory distress:

Tachypnea

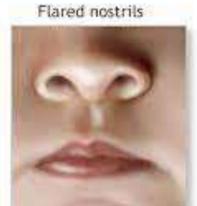
Cyanosis

Nasal flaring

Grunting

retraction

Normal nostrils









Signs of dehydration:

Dry mucus membrane

Sunken eyes

Depressed anterior fontanel

Delayed capillary refill

Abnormal skin turgor

















